# Titan

500 to 950 tons

**Technical Specifications** 

**Demag**Plastics Group

### **Titan Model 500**

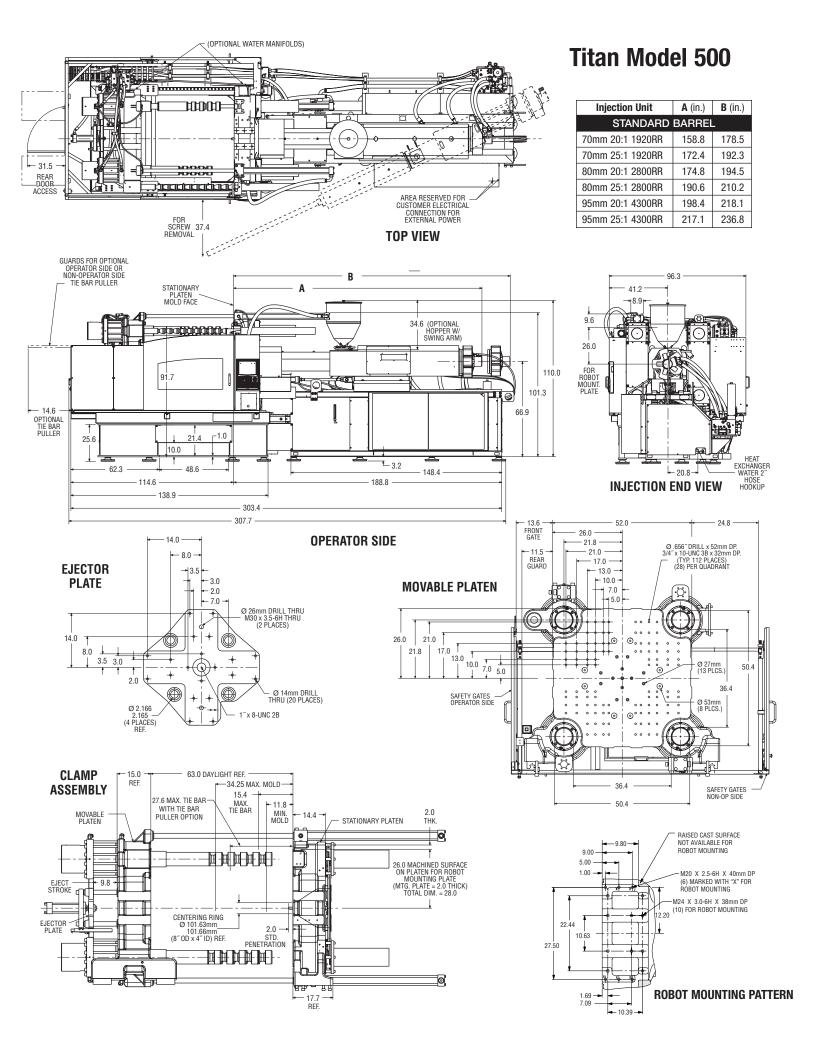


Demag Plastics Group							
Model Description				Titan M	lodel 500		
International Size Description				1920 2	800 4300		
Clamp Unit							
Clamp Force	U.S. tons kN			500	4,450		
Open Force	U.S. tons kN			23			
Clamp Stroke - Max.	in. mm			51.2	1,300		
Mold Thickness - Min.	in. mm			11.8			
Mold Thickness - Max.	in. mm			34.25	870		
Open Daylight - Max.	in. mm			63.0	1,600		
Platen Size							
Horizontal (Standard)	in. mm			51.2	1,300		
Vertical	in. mm			51.2	1,300		
Distance Between Tie Bars							
Horizontal	in. mm			36.4	925		
Vertical	in. mm			36.4	925		
Ejector Stroke	in. mm			9.8	250		
Ejector Force	U.S. tons kN			15.7	140		
Clamp Speeds							
Closing	in./sec. mm/sec.			49.3	1,253		
Opening	in./sec. mm/sec.			51.3	1,304		
Injection Unit		19	920	28	300	43	00
	Measure	HiPr	Std.	HiPr	Std.	HiPr	Std.
Screw Diameter	in. mm	2.36 60	2.76 70	2.76 70	3.15 80	3.15 80	3.74 95
Screw L/D Ratio			0/1	20	0/1	20	)/1
Injection Capacity (GPPS)	oz. g	29.6 840	40.3 1,143	45.3 1,285	59.2 1,678	63.5 1,801	89.6 2,540
Injection Capacity	cu. in. ccm	54.4 891	74.0 1,212	83.1 1,362	108.6 1,779	116.6 1,910	164.4 2,694
Recovery Rate (GPPS)	oz./sec. g/sec	2.23 63	3.30 94	2.46 70	3.81 108	2.54 72	3.74 106
Injection Pressure	psi bar	31,191 2,151	22,916 1,580	29,592 2,040	22,656 1,562	32,625 2,249	23,136 1,595
Injection Rate (@ 10,000 psi) (@ 700 bar)	cu. in./sec. ccm/sec	27.9 458	38.0 623	29.4 482	38.4 630	26.7 437	37.6 617
Injection Stroke	in. mm	12.4	315	13.9	354	15.0	380
Maximum Screw Speed	rpm	318	300	2	24	1:	50
Back Pressure Adjust	psi bar	75-300	5-21	75-300	5-21	75-300	5-21
Barrel Heating Capacity	kW	25.6	33.4	34.0	38.0	42.8	56.0
General Machine Specification	one Massura		920	00	RNN	40	00

General Machine Specifications Measure		19	20	28	2800			
Oil Tank Capacity	gal.	Liter	130	492	130	492	130	492
Pump Motor	Нр	kW	75	56	75	56	75	56
Pump Capacity (@100 psi) (@7 bar)	gpm	LPM	104.9	397	104.9	397	104.9	397
Machine Weight (approx.)	lb.	kg	43,700	19,800	45,400	20,600	48,000	21,800
Machine Dimensions								
Length	ft.	m	25.7	7.8	25.8	7.9	27.7	8.5
Width	ft.	m	7.4	2.2	7.4	2.2	7.4	2.2
Height	ft.	m	8.7	2.7	8.7	2.7	8.7	2.7

Performance specifications are based on theoretical data and mold, material and conditions. Since continuous improvement is the policy of Demag Plastics Group, we reserve the right to change specifications, designs and performance data without prior notice or obligation.

The specifications listed are standard. However, Demag Plastics Group will provide engineered options and solutions to meet virtually any performance requirements including high-speed configurations.



### **Titan Model 730**

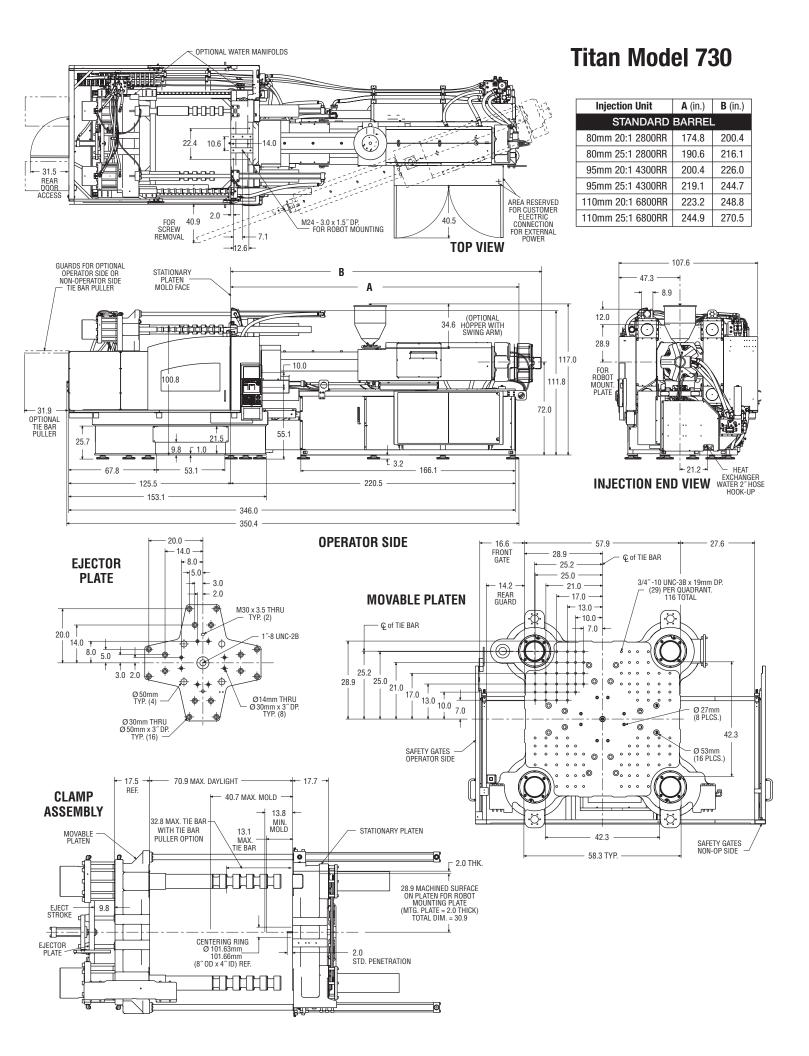


Demag Plastics Group															
Model Description								Titan M	odel 730						
International Size Description							2800	4300	6800 68	300-C					
Clamp Unit															
Clamp Force	U.S. tons	kN						730	6,497						
Open Force	U.S. tons	kN						37	330						
Clamp Stroke - Max.	in.	mm						57.1	1,450						
Mold Thickness - Min.	in.	mm						13.8	350						
Mold Thickness - Max.	in.	mm						40.7	1,035						
Open Daylight - Max.	in.	mm						70.9	1,800						
Platen Size															
Horizontal (Standard)	in.	mm						57.1	1,450						
Vertical	in.	mm						57.1	1,450						
Distance Between Tie Bars															
Horizontal	in.	mm						42.3	1,075						
Vertical	in.	mm						42.3	1,075						
Ejector Stroke	in.	mm						9.8	250						
Ejector Force	U.S. tons	kN						15.7	140						
Clamp Speeds															
Closing	in./sec.	mm/sec.						39.1	993						
Opening	in./sec.	mm/sec.						40.7	1,034						
Injection Unit			28	00			43	00			68	00		680	10-C
	Meas	sure	HiPr	St	td.	Hi	Pr	S	itd.	Hil	Pr	S	td.	S	td.
Screw Diameter	in.	mm	2.76 70	3.15	80	3.15	80	3.74	95	3.74	95	4.33	110	4.72	120
Screw L/D Ratio			20	)/1			20	)/1			20	/1		20	)/1
Injection Capacity (GPPS)	0Z.	g	45.3 1,285	59.2	1,678	63.5	1,801	89.6	2,540	103.7	2,941	139.1	3,943	165.5	4,692
Injection Capacity	cu. in.	ccm	83.1 1,362	108.6	1,779	116.6	1,910	164.4	2,694	190.3	3,119	255.2	4,181	303.7	4,976
Recovery Rate (GPPS)	oz./sec.	g/sec	3.07 87	4.46	127	3.17	90	4.66	132	3.06	87	4.17	118	4.06	115
Injection Pressure	psi	bar	29,592 2,040	22,656	1,562	32,625	2,249	23,136	1,595	31,490	2,171	23,488	1,619	19,736	1,361
Injection Rate (@ 10,000 psi) (@ 700 bar)	cu. in./sec.	ccm/sec	36.6 600	47.9	784	33.2	545	46.9	768	34.4	564	46.2	757	54.9	900
Injection Stroke	in.	mm	13.9	354			15.0	380			17.3	440		17.3	440
Maximum Screw Speed	rpm		279	20	63		18	86			12	23		g	19
Back Pressure Adjust		bar	75-300	5-21		7	5-300	5-21		7	5-300			75-300	
Barrel Heating Capacity	kW		34.0		3.0	42			6.0	53			3.1		3.2
General Machine Specification	ons Mea	sure	2800			43	800			6800				6800-C	
0117 1 0 11			100							100					

Mea	sure	28	00	43	00	68	800	680	00-C
gal.	Liter	160	606	160	606	160	606	160	606
Нр	kW	100	75	100	75	100	75	100	75
gpm	LPM	128.8	488	128.8	488	128.8	488	128.8	488
lb.	kg	56,900	25,800	59,500	27,000	62,500	28,400	63,000	28,600
ft.	m	28.8	8.79	29.3	8.92	31.2	9.50	32.9	10.02
ft.	m	9.0	2.74	9.0	2.74	9.0	2.74	9.0	2.74
ft.	m	9.6	2.93	9.6	2.93	9.6	2.93	9.6	2.93
	gal.  Hp gpm lb.  ft.	Measure gal. Liter Hp kW gpm LPM lb. kg  ft. m ft. m	gal. Liter     160       Hp kW     100       gpm LPM     128.8       lb. kg     56,900       ft. m     28.8       ft. m     9.0	gal. Liter         160 606           Hp kW         100 75           gpm LPM         128.8 488           lb. kg         56,900 25,800           ft. m         28.8 8.79           ft. m         9.0 2.74	gal.         Liter         160 606         160           Hp kW         100 75         100           gpm LPM         128.8 488         128.8           lb.         kg         56,900 25,800         59,500           ft.         m         28.8 8.79         29.3           ft.         m         9.0 2.74         9.0	gal. Liter         160 606         160 606           Hp kW         100 75         100 75           gpm LPM         128.8 488         128.8 488           lb. kg         56,900 25,800         59,500 27,000           ft. m         28.8 8.79         29.3 8.92           ft. m         9.0 2.74         9.0 2.74	gal. Liter         160 606         160 606         160 606         160 606           Hp kW         100 75         100 75         100 75         100 75           gpm LPM         128.8 488         128.8 488         128.8 488         128.8 8.8           lb. kg         56,900 25,800         59,500 27,000         62,500           ft. m         28.8 8.79         29.3 8.92         31.2           ft. m         9.0 2.74         9.0 2.74         9.0 2.74	gal. Liter         160 606         160 606         160 606           Hp kW         100 75         100 75         100 75           gpm LPM         128.8 488         128.8 488         128.8 488           lb. kg         56,900 25,800         59,500 27,000         62,500 28,400           ft. m         28.8 8.79         29.3 8.92         31.2 9.50           ft. m         9.0 2.74         9.0 2.74         9.0 2.74	gal. Liter         160 606         160 75         10

Performance specifications are based on theoretical data and mold, material and conditions. Since continuous improvement is the policy of Demag Plastics Group, we reserve the right to change specifications, designs and performance data without prior notice or obligation.

The specifications listed are standard. However, Demag Plastics Group will provide engineered options and solutions to meet virtually any performance requirements including high-speed configurations.



### **Titan Model 950**



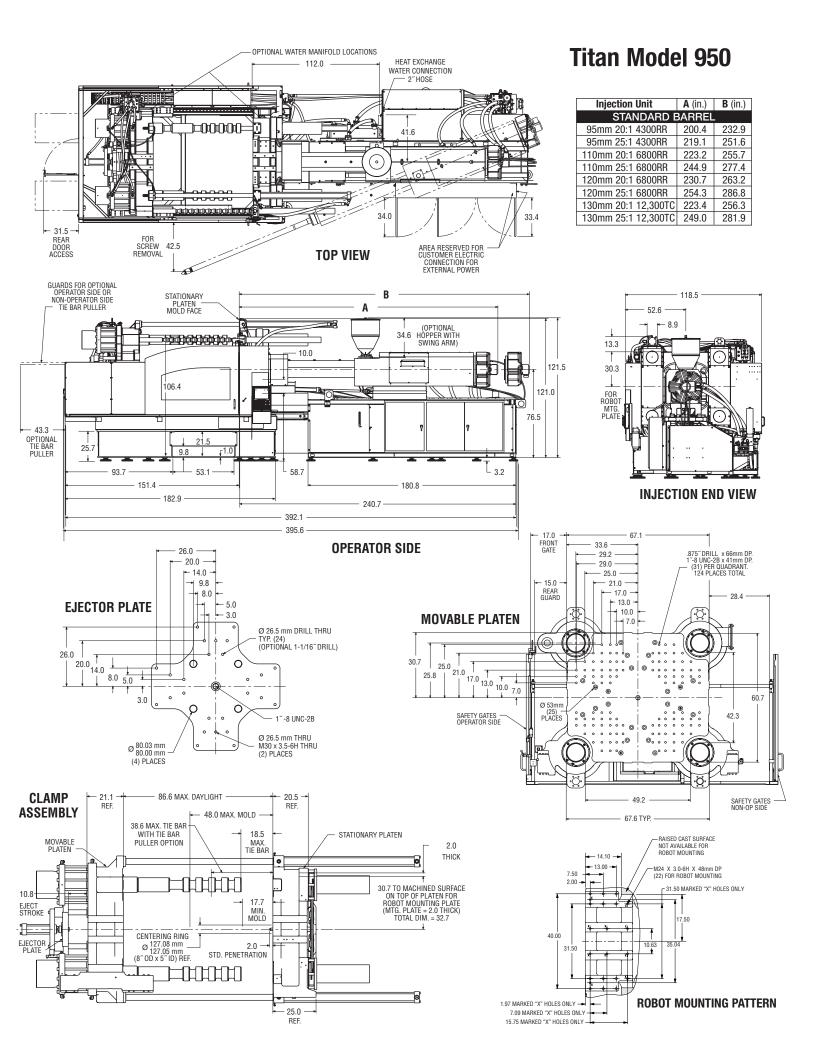
Demag Plastics Group			
Model Description			Titan Model 950
International Size Description			4300 6800 6800-C 12300
Clamp Unit			
Clamp Force	U.S. tons	kN	950 8,455
Open Force	U.S. tons	kN	57 508
Clamp Stroke - Max.	in.	mm	68.9 1,750
Mold Thickness - Min.	in.	mm	17.7 450
Mold Thickness - Max.	in.	mm	48.0 1,220
Open Daylight - Max.	in.	mm	86.6 2,200
Platen Size			
Horizontal (Standard)	in.	mm	66.4 1,686
Vertical	in.	mm	60.6 1,540
Distance Between Tie Bars			
Horizontal	in.	mm	49.2 1,249
Vertical	in.	mm	42.3 1,075
Ejector Stroke	in.	mm	10.8 275
Ejector Force	U.S. tons	kN	24.5 218
Clamp Speeds			
Closing	in./sec.	mm/sec.	34.4 874
Opening	in./sec.	mm/sec.	33.6 854

Injection Unit				43	00			68	00		6800	D-C		123	300
	Meas	sure	Hi	Pr	St	d.	Hi	Pr	S	td.	Sto	d.	Hif	Pr	Std
Screw Diameter	in.	mm	3.15	80	3.74	95	3.74	95	4.33	110	4.72	120	4.33	110	5.12 130
Screw L/D Ratio				20	)/1			20	)/1		20,	/1		20	/1
Injection Capacity (GPPS)	0Z.	g	63.5	1,801	89.6	2,540	103.7	2,941	139.1	3,943	165.5	4,692	264.9	7,509	189.6 5,376
Injection Capacity	cu. in.	ccm	116.6	1,910	164.4	2,694	190.3	3,119	255.2	4,181	303.7	4,976	348.0	5,702	486.0 7,964
Recovery Rate (GPPS)	oz./sec.	g/sec	3.91	111	5.53	157	4.11	117	5.60	159	4.89	139	3.81	108	5.64 160
Injection Pressure	psi	bar	32,625	2,249	23,136	1,595	31,490	2,171	23,488	1,619	19,736	1,361	31,457	2,169	22,522 1,553
Injection Rate (@ 10,000 psi) (@ 700 bar)	cu. in./sec.	ccm/sec	44.6	731	62.9	1,031	46.2	758	62.0	1,016	73.8	1,209	49.9	817	69.7 1,142
Injection Stroke	in.	mm		15.0	380			17.3	440		17.3	440		23.6	600
Maximum Screw Speed	rpm			2:	21			16	35		11	9		11	1
Back Pressure Adjust	psi	bar		75-300	5-21			75-300	5-21		75-300	5-21	-	75-300	5-21
Barrel Heating Capacity	kW		42	2.8	56	6.0	53	3.8	63	3.1	68	.2	77.	.8	82.2

General Machine Specifications		sure	4300		68	00	680	00-C	123	12300		
Oil Tank Capacity	gal.	Liter	200	757	200	757	200	757	200	757		
Pump Motor	Нр	kW	100+30	75+22	100+30	75+22	100+30	75+22	100+30	75+22		
Pump Capacity (@ 100 psi) (@ 7 bar)	gpm	LPM	171.3	648	171.3	648	171.3	648	171.3	648		
Machine Weight (approx.)	lb.	kg	87,000	39,500	90,000	40,900	90,500	41,100	97,500	44,300		
Machine Dimensions												
Length	ft.	m	32.7	9.96	33.9	10.34	34.5	10.53	34.0	10.36		
Width	ft.	m	9.9	3.01	9.9	3.01	9.9	3.01	9.9	3.01		
Height	ft.	m	10.2	3.10	10.2	3.10	10.2	3.10	10.2	3.10		

Performance specifications are based on theoretical data and mold, material and conditions. Since continuous improvement is the policy of Demag Plastics Group, we reserve the right to change specifications, designs and performance data without prior notice or obligation.

The specifications listed are standard. However, Demag Plastics Group will provide engineered options and solutions to meet virtually any performance requirements including high-speed configurations.



### INDUSTRY-LEADING AFTERMARKET SUPPORT

## A SYSTEMATIC APPROACH TO P•E•A•K PERFORMANCE IN YOUR OPERATIONS!



#### **PRODUCTIVITY**

Your equipment represents a major investment. Getting the maximum return on that investment means keeping it in top operating shape all the time. To minimize downtime. Reduce and eliminate waste. And making sure you get the optimum return for every hour – and every dollar – of labor you spend.

#### **EFFICIENCY**

Chances are, the machines you already have are capable of producing more and better products than they ever have before. From recommissioning idle machinery to modernization for expanded capabilities and energy efficiency, Demag Plastics Group can help you get more from your current machines.

#### **ASSISTANCE**

Our staff of experts are ready to tackle your toughest problems, from cycle time improvement to scrap reduction, energy savings and more. Our Applications Group can even set up trial runs on molds, let you test-drive different injection molding machines, and help troubleshoot or refine your processes.

#### **KNOWLEDGE**

You're only as good as your people. We know that. That's why our Customer Technical Support Systems include extensive professional hands-on training services, either at one of our seven training centers or on-site at your location.

Our commitment to 100 percent customer satisfaction is part of the Demag Plastics Group experience. Contact us at 866.491.1045 or visit www.molderactionnetwork.com.

#### REPLACEMENT PARTS

Demag Plastics Group maintains an extensive, computerized inventory of replacement parts to assure customers of quick delivery. e-mail: partsorder@dpg.com

#### **TECHNICAL SERVICE**

The Technical Service Department is standing by with a wide range of services – installation and start-up, troubleshooting, field service and predefined and customized preventive maintenance contracts. e-mail: technicalservice@dpg.com

#### **TRAINING**

We offer classes at our customer training center in Strongsville (OH) or can customize training classes to meet your needs at your facility.

e-mail: technicaltraining@dpg.com

#### **APPLICATIONS GROUP**

The Applications Group offers customers a wide range of services, including designing turnkey solutions, including auxiliaries, robotics, automation and project management; specifying Demag machine configurations for specific customer applications; analyzing and providing cycle time guarantees; mold trials and machine demonstrations at the Strongsville (OH), Placentia (CA), El Paso (TX), and Worcester (MA) technical centers; process documentation and technical sales support.

email: applicationsgroup@dpg.com

#### **MODERNIZATIONS**

Updating and modernizing older injection molding machines makes them more efficient, flexible and productive – with excellent payback and return on investment.

e-mail: modernizations@dpg.com

#### **ONLINE STORE**

Order parts from our online store where convenience and ease are our main priority. We can accept payment via credit cards or purchase orders. Visit our online store at www.molderactionnetwork.com.

**Demag Plastics Group Corp.** 

11792 Alameda Drive Strongsville, Ohio 44149 USA

phone: 440.876.8960, fax: 440.876.6423

web: www.dpg.com e-mail: titan-dc@dpg.com